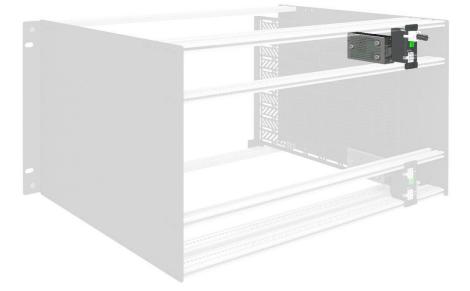
ONErack patent pending Installation Guide



Extra power

MNL-1RK-XTRA-PWR v1.10



Tools

Phillips PH1 crosshead screwdriver Pozidriv[®] PZ2 crosshead screwdriver

In the box

1 Voltage selector



- 1 Daisy-chain cable
- 1 Rear dock



- 3 Power connectors
- 2 M3 screws (black)
- 3 M4 screws (silver)




In the unlikely event that a component is missing or damaged, please contact tech.usa@tvone.com or tech.europe@tvone.com

Installing the voltage selector

To avoid damaging your ONErack, build it in a clean, tidy area and protect against electrostatic discharge.

 Position the voltage selector in the corner of a module so that the tabs sit in the holes.



 Turn the module over and screw the voltage selector in place with three M4 screws.



Fitting the guide rails and dock

- 1. Slide the module into the groove in the guide rails.
- Screw the module in place temporarily with one or two M3 screws.



- 3. At the rear of the chassis, push the dock into the new voltage selector. Use the module to help you align the dock.
- 4. Screw the dock in place with two M3 screws.



Selecting the voltage, connecting cables and mounting devices

For further instructions on connecting and mounting devices on the module, see the Installation Guide for ONErack modules (MNL-1RK-MOD). The guide is available from the Support Documents tab at www.tvone.com/onerack.

Contact us

www.tvone.com info@tvone.com

tyONE NCSA North. Central and South America

4	c		ì	ć
٩	ł		1	,
	١	Ų	1	

2791 Circleport Drive, Erlanger, KY 41018. USA

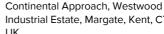


 \times

- Tel +1 859-282-7303 Fax +1 859-282-8225
- Sales: sales@tvone.com Support: tech.usa@tvone.com

tvONE EMEA

Europe, Middle East, Africa and Asia Pacific



Industrial Estate, Margate, Kent, CT9 4JG, UK



О

Tel +44 (0)1843 873311 Fax +44 (0)1843 873312



Information in this document is subject to change without notice. No part of this publication may be reproduced, stored in a retrieval system, or transmitted in any form or any means electronic or mechanical, including photocopying and recording for any purpose other than the purchaser's personal use without the written permission of tvONE.

Copyright 2016 tvONE. All rights reserved.