

ONErack_{patent pending} cable management system

Installation Guide V1.10

MNL-1RK-CBL-MGMT V1.10 Nov 2016

In this guide

In the box	1
Fitting the cable management system	2
Contact us	5

In the box

2 brackets



1 mounting rail

12 M4 screws, black

÷

8 M4 Nyloc nuts

0



In the unlikely event that a component is missing or damaged, please contact tech.usa@tvone.com or tech.europe@tvone.com.

Tools

Pozidriv® PZ2 crosshead screwdriver

7 mm wrench

Fitting the cable management system

To avoid damaging your ONErack, build it in a clean, tidy area.

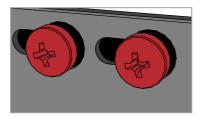
Fully flexible

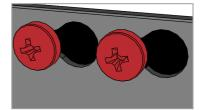
The cable management system is flexible to fit your needs, with multiple positions and configurations available.



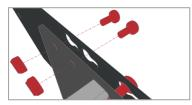
Fit and slide

The brackets have keyhole slots, so you don't need to completely remove any screws holding existing mounting rails in place. Just loosen the screws, fit and slide the bracket, and tighten the screws.



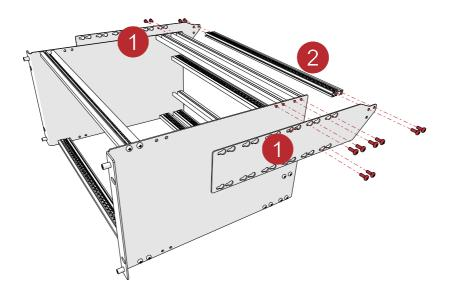


Any screws that don't also hold a mounting rail in place need a nut.



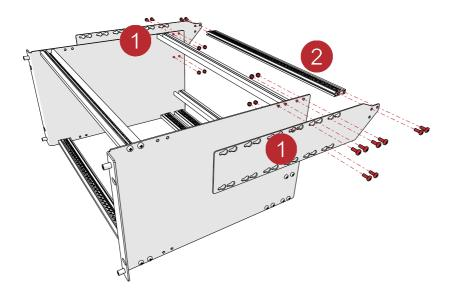
To fit the cable management system to a chassis fitted with extra rails

- 1. Fit the side brackets.
- 2. Fit the mounting rail.



To fit the cable management system to a chassis without extra rails

- 1. Fit the side brackets.
- 2. Fit the mounting rail.



Contact us

tvONE NCSA

North, Central, and South America

- 2791 Circleport Drive, Erlanger, KY 41018, USA
- **L** Tel +1 859-282-7303
 - Fax +1 859-282-8225
- Sales: sales@tvone.com Support: tech.usa@tvone.com

tvONE EMEA

Europe, Middle East, Africa, and Asia Pacific

- Continental Approach, Westwood Industrial Estate, Margate, Kent, CT9 4JG, UK
- **L** Tel +44 01843 873311
- Fax +44 01843 873312
- Sales: sales.europe@tvone.com Support: tech.europe@tvone.com

www.tvone.com info@tvone.com

Information in this document is subject to change without notice. No part of this publication may be reproduced, stored in a retrieval system, or transmitted in any form or any means electronic or mechanical, including photocopying and recording for any purpose other than the purchaser's personal use without the written permission of tvONE.

Copyright © 2016 tvONE. All rights reserved.



See our full range of scalers and video processors at www.tvone.com

