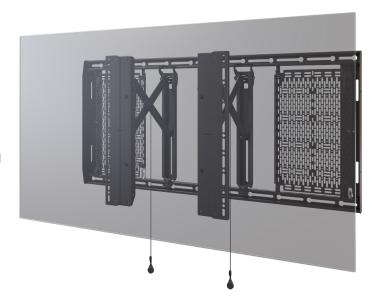


## TEMPO® FLAT PANEL WALL MOUNT SYSTEM

This all-in-one configurable wall mounting system is designed to improve efficiency by streamlining installation workflow. AV professionals can increase productivity and add money to the bottom line with this new system, especially for mass rollouts.

Install on any wall and neatly store AV devices with simple, unparalleled service access. Install 2-6 small devices behind the display on integrated Lever Lock™ storage panels. Tempo Wall Mount System is thoughtfully designed with feedback from installers for faster deployments.



#### **Accelerate AV Installations**

- One part number, one box, one order!
- Ship to site pre-loaded with small devices and cabling.

#### **Save Money**

- Reduce onsite installation personnel and time.
- Minimize last-minute shipping costs of missing parts.

#### **Feature Flexibility**

- Wall plate and sliding interface design facilitates centering display in the right position.
- 10° of adjustable display tilt in 2.5° increments.

#### **Streamlined for Success**

- Total installation depth facilitates ADA compliance\*
- Up to 1" (25 mm) post-install leveling adjustment.

\*When display depth is less than 2" (51 mm)

#### **Integrated Storage**

- Ships with two 15"x10" Lever Lock™ plates with space to add more.
- Storage plates can be moved along the mounting rail for best placement of components.

#### **Simplify Service**

- Approximately 13" (330 mm) of service access.
- Open wall plate for easy positioning of power and data sources and in-wall storage.



## SPECIFICATIONS:

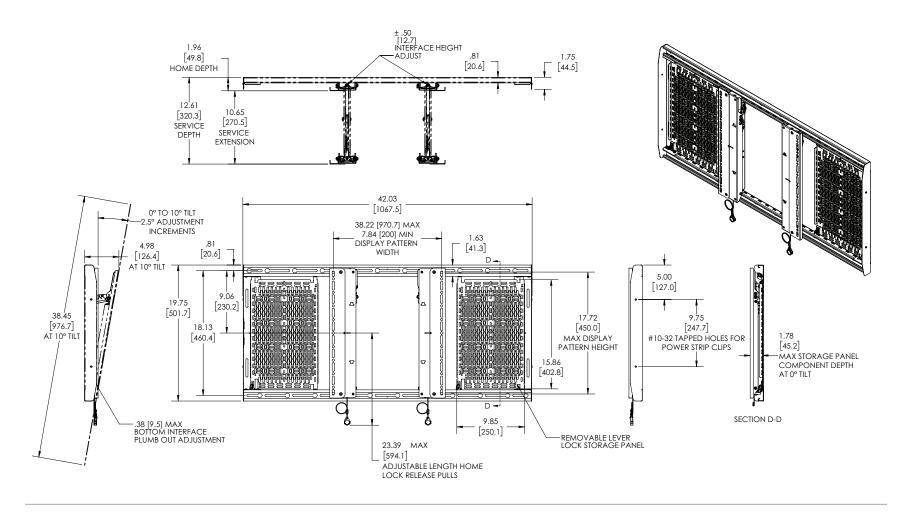


Part Number	AS3LD AS3LD
Name	Tempo™ Flat Panel Wall Mount System
Power Distribution Unit	None
Typical Display Size	49"-86"
Display Weight Capacity	Weight rating: 200 lbs (90.7 kg)
Display Mounting Pattern	Up to 970 x 450 mm
Dimensions (W x H x D)	42.03" x 19.75" x 1.96" (1068 x 502 x 50 mm)
Wall Substrates	Steel stud, wood stud, concrete, and block walls
Post-Install Leveling	1" (25 mm)
Lateral Shift	Yes
Tilt	-10°/+0°, 2.5° increments
Plumb Adjust	0.38" (10 mm)
Storage Dimensions (W x H)	Includes (2) 10" x 15" (250 x 402 mm) Lever Lock plates
Storage Weight Capacity	15 lbs (6.8 kg) per Lever Lock plate
Service Extension	10.65" (271 mm)
Service Depth	12.61" (320 mm)
Color	Black
Certifications	UL, TUV



# TEMPO® FLAT PANEL WALL MOUNT SYSTEM

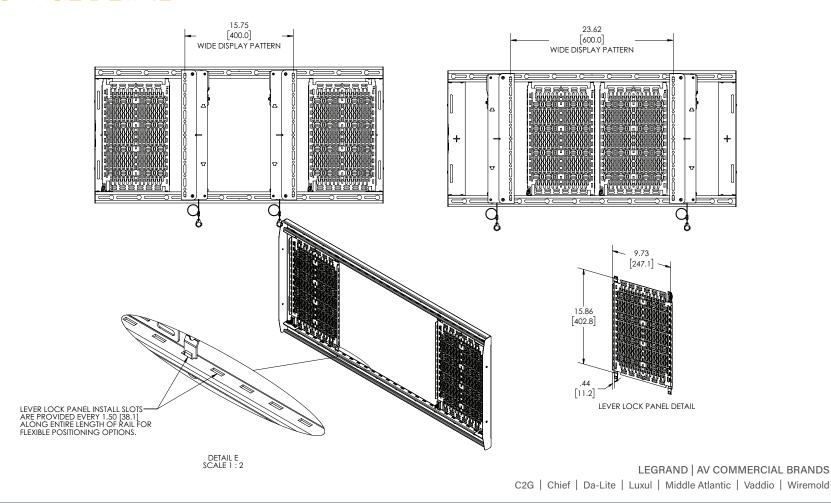
AS3LD





# TEMPO® FLAT PANEL WALL MOUNT SYSTEM

### STORAGE DETAIL



INSTALLER INSPIRED | legrandav.com